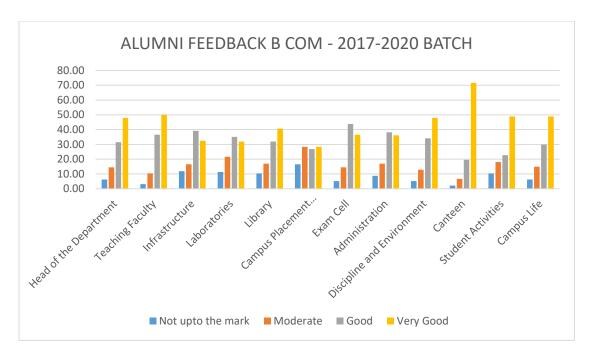
Villa Marie Degree College for Women (Affiliated to Osmania University) Somajiguda, Hyderabad An ISO 9001:2015 Certified Institution

ALUMNI FEEDBACK ANALYSIS

Academic Year 2017-2020

Department - B. Com

	Not upto the			Very	
	mark	Moderate	Good	Good	
Head of the Department	6.19	14.43	31.44	47.94	100.00
Teaching Faculty	3.09	10.31	36.60	50.00	100.00
Infrastructure	11.86	16.49	39.18	32.47	100.00
Laboratories	11.34	21.65	35.05	31.96	100.00
Library	10.31	17.01	31.96	40.72	100.00
Campus Placement					
Opportunities	16.49	28.35	26.80	28.35	100.00
Exam Cell	5.15	14.43	43.81	36.60	100.00
Administration	8.76	17.01	38.14	36.08	100.00
Discipline and					
Environment	5.15	12.89	34.02	47.94	100.00
Canteen	2.06	6.70	19.59	71.65	100.00
Student Activities	10.31	18.04	22.68	48.97	100.00
Campus Life	6.19	14.95	29.90	48.97	100.00

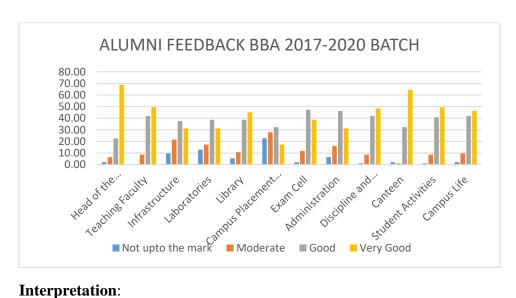


Interpretation:

The Alumni of B Com Department have given very good feedback to Canteen contributing to 72%. 40% and above students has been given very good feedback to Teaching faculty, Head of Department, Discipline and Environment, student activities and Campus Life.

Department - BBA

	Not upto the mark	Moderate	Good	Very Good	
Head of the Department	2.15	6.45	22.58	68.82	100
Teaching Faculty	0.00	8.60	41.94	49.46	100
Infrastructure	9.68	21.51	37.63	31.18	100
Laboratories	12.90	17.20	38.71	31.18	100
Library	5.38	10.75	38.71	45.16	100
Campus Placement					
Opportunities	22.58	27.96	32.26	17.20	100
Exam Cell	2.15	11.83	47.31	38.71	100
Administration	6.45	16.13	46.24	31.18	100
Discipline and					
Environment	1.08	8.60	41.94	48.39	100
Canteen	2.15	1.08	32.26	64.52	100
Student Activities	1.08	8.60	40.86	49.46	100
Campus Life	2.15	9.68	41.94	46.24	100

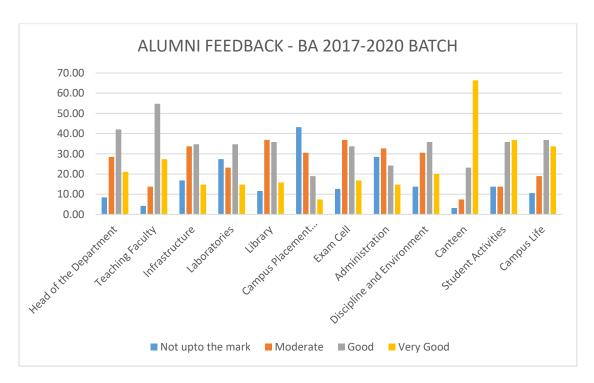


Interpretation:

The Alumni of BBA Department have given very good feedback to Head of the Department and Canteen which is responded by 69% and 64% respectively. 50% above students have been given very good feedback to student activities.

Department - BA

	Not upto the mark	Moderate	Good	Very Good	
Head of the Department	8.42	28.42	42.11	21.05	100
Teaching Faculty	4.21	13.68	54.74	27.37	100
Infrastructure	16.84	33.68	34.74	14.74	100
Laboratories	27.37	23.16	34.74	14.74	100
Library	11.58	36.84	35.79	15.79	100
Campus Placement					
Opportunities	43.16	30.53	18.95	7.37	100
Exam Cell	12.63	36.84	33.68	16.84	100
Administration	28.42	32.63	24.21	14.74	100
Discipline and					
Environment	13.68	30.53	35.79	20.00	100
Canteen	3.16	7.37	23.16	66.32	100
Student Activities	13.68	13.68	35.79	36.84	100
Campus Life	10.53	18.95	36.84	33.68	100

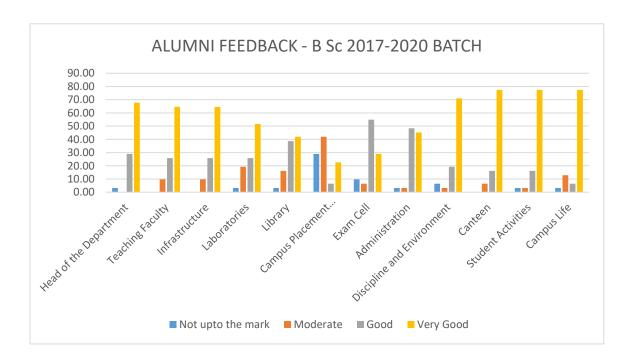


Interpretation:

The Alumni of BA Department have given very good feedback Canteen responded by 66%. 30% above students have been given very good feedback to Student Activities and Campus life.

<u>Department – B.Sc</u>

	Not upto the mark	Moderate	Good	Very Good	
Head of the Department	3.23	0.00	29.03	67.74	100.00
Teaching Faculty	0.00	9.68	25.81	64.52	100.00
Infrastructure	0.00	9.68	25.81	64.52	100.00
Laboratories	3.23	19.35	25.81	51.61	100.00
Library	3.23	16.13	38.71	41.94	100.00
Campus Placement					
Opportunities	29.03	41.94	6.45	22.58	100.00
Exam Cell	9.68	6.45	54.84	29.03	100.00
Administration	3.23	3.23	48.39	45.16	100.00
Discipline and					
Environment	6.45	3.23	19.35	70.97	100.00
Canteen	0.00	6.45	16.13	77.42	100.00
Student Activities	3.23	3.23	16.13	77.42	100.00
Campus Life	3.23	12.90	6.45	77.42	100.00



Interpretation:

The Alumni of B. Sc Department have given very good feedback to campus life and Canteen which is responded by 77.42% and above students has been given very good feedback to Head of Department, teaching Faculty, infrastructure, administration and student activities.